



Psychologie Cognitive et Neuropsychologie



The role of heart rate variability and interoceptive awareness in the emotional experience after traumatic brain injury

Lisa Santoro¹, BSc., Alice Bodart¹, MSc., Laurent Lefebvre¹, PhD., Mandy Rossignol¹ PhD.

¹Cognitive Psychology and Neuropsychology department, Institute of Health Sciences and Technologies, University of Mons, Belgium

1. Introduction

Bodily changes and their perception, which refer to the interoception, are central to many theories of emotion. Both help to constitute emotional experiences and behaviours¹. After a traumatic brain injury (TBI), a decrease in emotional experience is often self-reported². Moreover, physiological reactivity and interoceptive awareness can be reduced after a TBI and can contribute to the emotional experience decreasing³⁴. In this study, the heart rate variability (HVR) will be employed as an index of physiological reactivity and heartbeat detection task for interoceptive accuracy. On the one hand, the HRV, which refers to the variation between heartbeats, is known as an index of emotional regulation. On the other hand, interoceptive accuracy plays a mediating role between the physiological emotional response and its subjective awareness.

2. Objectives

Investigate whether reduction of HVR, and alteration of interoceptive awareness are involved in the alteration of subjective emotional experience in people with TBI.

3. Participants

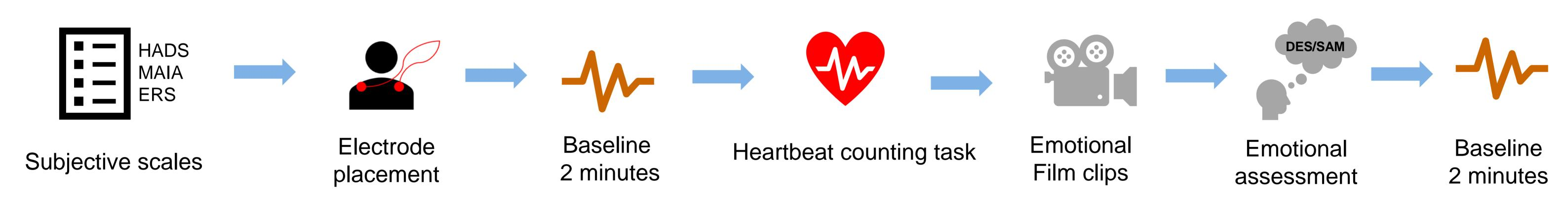


Experimental group: 13 subjects with TBI (Mean age = 37,77; SD = 11,26).



Control group: 16 healthy subjects (Mean age = 37,88; SD= 15,81).

4. Method



5. Results

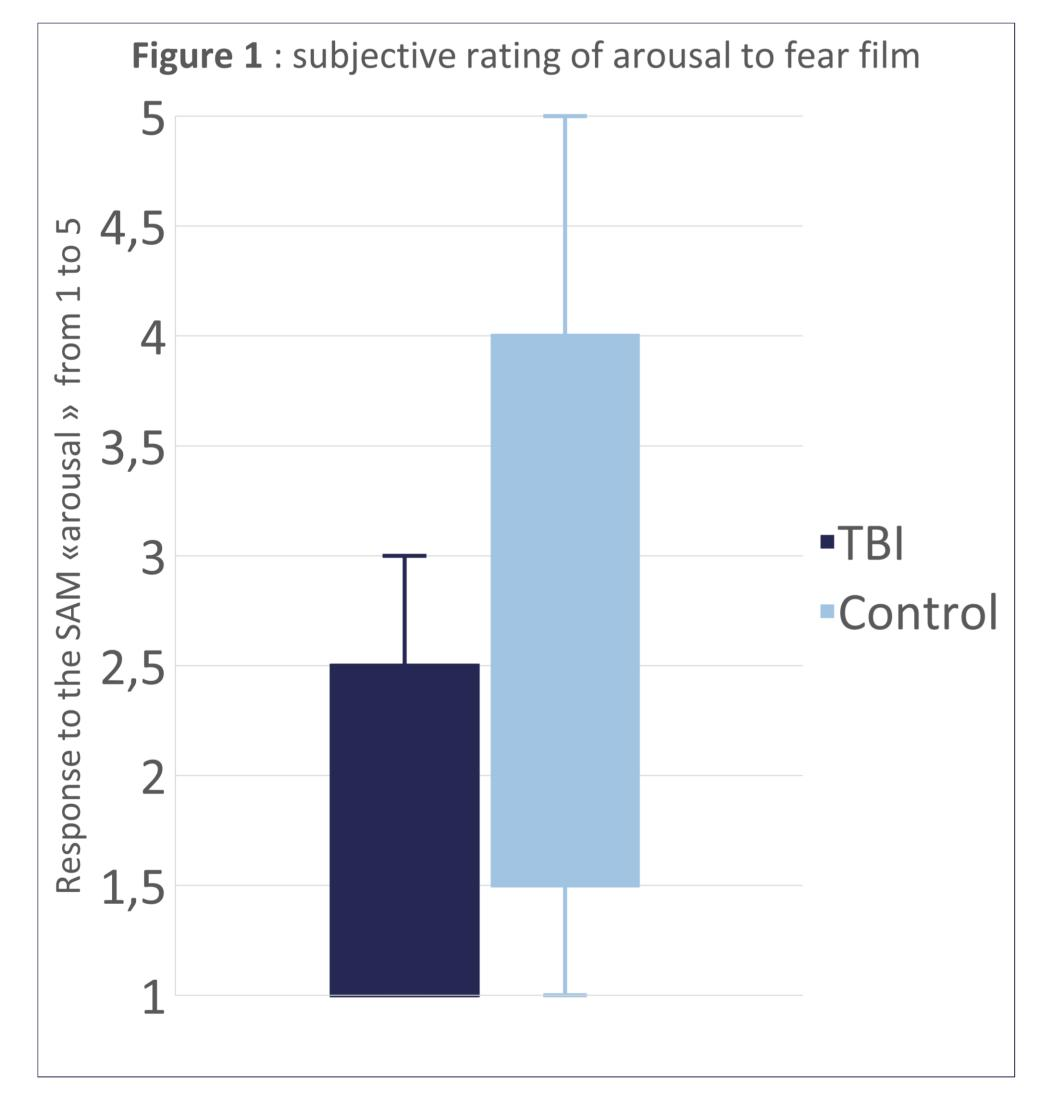
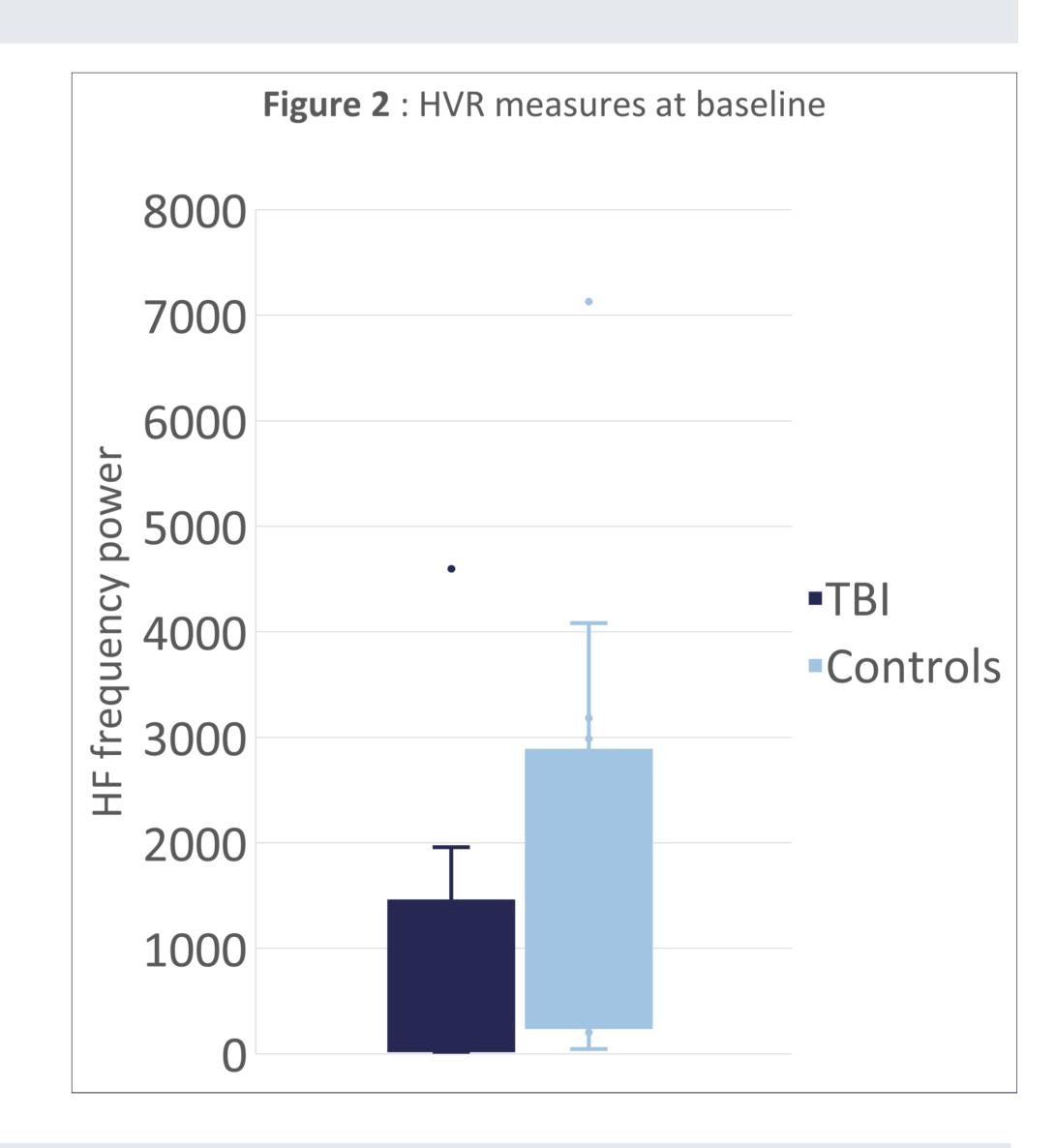


Figure 1: The result showed differences in subjective ratings of arousal for the fear film clip. Subjects with TBI reported significantly lower arousal rating on the SAM than the control group (U=62,5, p=.037). For other emotions, no difference has been observed.

Figure 2: The two groups showed significantly parasympathetic responses as differences in represented by the areas of high frequency in the frequency domain analysis of HRV for the first baseline (U=35, p=.005).

However, no correlation was found between HVR subjective emotional measures, assessment (SAM/DES) and the interoceptive accuracy (measured by heartbeat counting task).



6. Discussion

- TBI group reported lower arousal after watching the fear film than control group, but not for the other emotions. The results support the literature showing that TBI reported some subjective emotional experience changes⁵
- Compared to controls, subjects with TBI showed significantly decrease of parasympathetic activity at rest. These results are in keeping with previous studies showing HVR dysregulation after a TBI⁶
- This research needed more analysis, including measuring HVR during the different emotional movies and comparing it to emotional assessment.
- Disorders in emotional processing can lead to social behavioural disorders, frequently reported after a TBI⁵ As physiological reactivity is related to emotional experience, improving it could be an avenue for the management of TBI.

7. References

1. LeDoux, J. E., & Hofmann, S. G. (2018). The subjective experience of emotion: A fearful view. Current Opinion in Behavioral Sciences, 19, 67-72. 2. de Sousa, A., McDonald, S., & Rushby, J. (2012). Changes in emotional empathy, affective responsivity, and behavior following severe traumatic brain injury. Journal of Clinical and Experimental Neuropsychology, 34(6), 606-623. https://doi.org/10.1080/13803395.2012.667067 3. Hynes, C. A., Stone, V. E., & Kelso, L. A. (2011). Social and emotional competence in traumatic brain injury: New and established assessment tools. Social Neuroscience, 6(5-6), 599-614. https://doi.org/10.1080/17470919.2011.584447 4. Amorapanth, P. X., Aluru, V., Stone, J., Yousefi, A., Tang, A., Cox, S., Bilaloglu, S., Lu, Y., Rath, J., Long, C., Im, B., & Raghavan, P. (2018). Traumatic brain injury results in altered physiologic, but not subjective responses to emotional stimuli. Brain Injury, 32(13-14), 1712-1719.

https://doi.org/10.1080/02699052.2018.1519598 5. Croker, V., & McDonald, S. (2005). Recognition of emotion from facial expression following traumatic brain injury. Brain Injury, 19(10), 787-799. https://doi.org/10.1080/02699050500110033 6. Francis, H. M., Fisher, A., Rushby, J. A., & McDonald, S. (2016). Reduced heart rate variability in chronic severe traumatic brain injury: Association with impaired emotional and social functioning, and potential for treatment using biofeedback. Neuropsychological Rehabilitation, 26(1), 103-125. https://doi.org/10.1080/09602011.2014.1003246